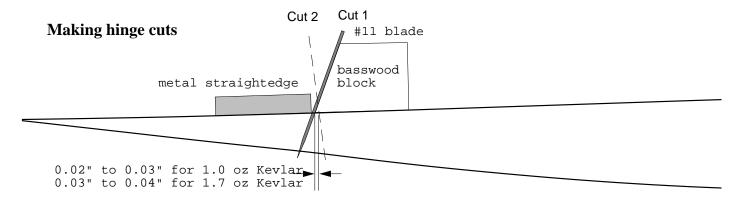
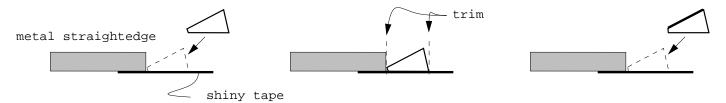
# **Integral Hinges for Bagged Wings**

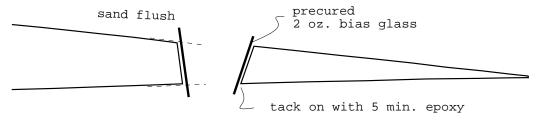
Mark Drela 10 July 04



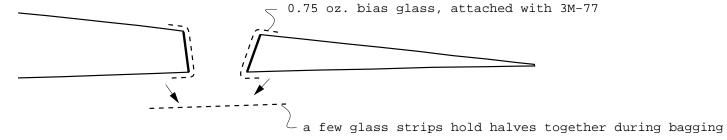
### Covering hinge cutout sides with tape



## **Facing hinge facets**




### Glassing



### In-bag hinge layup

Wet out glass before closing mylars



# Cut hinge gap skin Peel out tape and foam handheld Dremel cutoff wheel Score skin at hingeline **Crack hingeline** Trim overhangs Sand hingeline to soften hinge (optional)